Towards Practical Robustness Analysis for DNNs based on PAC-Model Learning

Anonymous Author(s)

ABSTRACT

To analyse local robustness properties of deep neural networks (DNNs), we present a practical framework from a model learning perspective. Based on black-box model learning with scenario optimisation, we abstract the local behaviour of a DNN via an affine model with the probably approximately correct (PAC) guarantee. From the learned model, we can infer the corresponding PAC-model robustness property. The innovation of our work is the integration of model learning into PAC robustness analysis: that is, we construct a PAC guarantee on the model level instead of sample distribution, which induces a more faithful and accurate robustness evaluation. This is in contrast to existing statistical methods without model learning. We implement our method in a prototypical tool named DEEPPAC. As a black-box method, DEEPPAC is scalable and efficient, especially when DNNs have complex structures or high-dimensional inputs. We extensively evaluate DEEPPAC, with 4 baselines (using formal verification, statistical methods, testing and adversarial attack) and 20 DNN models across 3 datasets, including MNIST, CIFAR-10, and ImageNet. It is shown that DEEPPAC outperforms the state-of-the-art statistical method PROVERO, and it achieves more practical robustness analysis than the formal verification tool ERAN. Also, its results are consistent with existing DNN testing work like DEEPGINI.

CCS CONCEPTS

Security and privacy → Software and application security;
Computing methodologies → Artificial intelligence.

KEYWORDS

neural networks, robustness, model learning, probably approximately correctness

ACM Reference Format:

Anonymous Author(s). 2021. Towards Practical Robustness Analysis for DNNs based on PAC-Model Learning. In *Proceedings of The 44th International Conference on Software Engineering (ICSE 2022).* ACM, New York, NY, USA, 12 pages. https://doi.org/10.1145/nnnnnnnnnn

1 INTRODUCTION

Deep neural networks (DNNs) are now widely deployed in many applications such as image classification, game playing, and the recent scientific discovery on predictions of protein structure [56].

fee. Request permissions from permissions@acm.org.
 ICSE 2022, May 21–29, 2022, Pittsburgh, PA, USA

ICSE 2022, May 21–29, 2022, Pittsburgh, PA, USA
 © 2021 Association for Computing Machinery.

ACM ISBN 978-x-xxxx-x/YY/MM...\$15.00

57 https://doi.org/10.1145/nnnnnnnn

58

Adversarial robustness of a DNN plays the critical role for its trustworthy use. This is especially true for for safety-critical applications such as self-driving cars [67]. Studies have shown that even for a DNN with high accuracy, it can be fooled easily by carefully crafted *adversarial inputs* [62]. This motivates research on verifying DNN robustness properties, i.e., the prediction of the DNN remains the same after bounded perturbation on an input. As the certifiable criterion before deploying a DNN, the robustness radius should be estimated or the robustness property should be verified. 59

60

61 62

63

64

65

66

67

68

69

70

71

72

73

74

75

76

77

78

79

80

81

82

83

84

85

86

87

88

89

90

91

92

93

94

95

96

97

98

99

100

101

102

103

104

105

106

107

108

109

110

111

112

113

114

115

116

In this paper, we propose a practical framework for analysing robustness of DNNs. The main idea is to learn an affine model which abstracts local behaviour of a DNN and use the learned model (instead of the original DNN model) for robustness analysis. Different from model abstraction methods like [4, 17], our learned model is not a strictly sound over-approximation, but it varies from the DNN uniformly within a given margin subject to some specified significance level and error rate. We call such a model the probably approximately correct (PAC) model.

There are several different approaches to estimating the maximum robustness radius of a given input for the DNN, including formal verification, statistical analysis, and adversarial attack. In the following, we will first briefly explain the pros and cons of each approach for and its relation with our method. Then, we will highlight the main contributions in this paper.

Bound via formal verification is often too conservative. A DNN is a complex nonlinear function and formal verification tools [7, 32, 37, 57, 58, 66, 82] can typically handle DNNs with hundreds to thousands of neurons. This is dwarfed by the size of modern DNNs used in the real world, such as the ResNet50 model [26] used in our experiment with almost 37 million hidden neurons. The advantage of formal verification is that its resulting robustness bound is guaranteed, but the bound is also often too conservative. For example, the state-of-the-art formal verification tool ERAN is based on abstraction interpretation [58] that over-approximates the computation in a DNN using computationally more efficient abstract domains. If the ERAN verification succeeds, one can conclude that the network is locally robust; otherwise, due to its over-approximation, no conclusive result can be reached and the robustness property may or may not hold.

Estimation via statistical methods is often too large. If we weaken the robustness condition by allowing a small error rate on the robustness property, it becomes a probabilistic robustness (or quantitative robustness) property. Probabilistic robustness characterises the local robustness in a way similar to the idea of the label change rate in mutation testing for DNNs [69, 70]. In [5, 6, 11, 43, 72, 73, 76], statistical methods are proposed to evaluate local robustness with a probably approximately correct (PAC) guarantee. That is, with a given confidence, the DNN satisfies a probabilistic robustness property, and we call this *PAC robustness*. However, as we are going

Permission to make digital or hard copies of all or part of this work for personal or classroom use is granted without fee provided that copies are not made or distributed for profit or commercial advantage and that copies bear this notice and the full citation on the first page. Copyrights for components of this work owned by others than ACM must be honored. Abstracting with credit is permitted. To copy otherwise, or republish, to post on servers or to redistribute to lists, requires prior specific permission and/or a

to see in the experiments (Section 5), the PAC robustness estimation via existing statistical methods is often unnecessarily large. In this work, our method significantly improves the PAC robustness bound, without loss of confidence or error rate.

Bound via adversarial attack has no guarantee. Adversarial attack algorithms apply various search heuristics based on e.g., gradient descent or evolutionary techniques for generating adversarial inputs [1, 13, 42, 83]. These methods may be able to find adversarial inputs efficiently, but are not able to provide any soundness guarantee. While the adversarial inputs found by the attack establish an upper bound of the DNN local robustness, it is not known whether there are other adversarial inputs within the bound. Later, we will use this upper bound obtained by adversarial attack, together with the lower bound proved by the formal verification approach discussed above, as the reference for evaluating the quality of our PAC-model robustness results, and comparing them with the latest statistical method.

Contributions. We propose a novel framework of PAC-model robustness verification for DNNs. Inspired by the scenario optimisation technique in robust control design, we give an algorithm to learn an affine PAC model for a DNN. This affine PAC model captures local behaviour of the original DNN. It is simple enough for efficient robustness analysis, and its PAC guarantee ensures the accuracy of the analysis. We implement our algorithm in a prototype called DEEPPAC. We extensively evaluate DEEPPAC with 20 DNNs on three datasets. DEEPPAC outperforms the state-of-the-art statistical tool PROVERO with less running time, fewer samples and, more importantly, much higher precision. DEEPPAC can assess the DNN robustness faithfully when the formal verification and existing statistical methods fail to generate meaningful results.

Organisation of the paper. The rest of this paper is organized as follows. In Sect. 2, we first introduce the background knowledge. We then formalize the novel concept PAC-model robustness in Sect. 3. The methodology is detailed in Sect. 4. Extensive experiments have been conducted in Sect. 5 for evaluating DEEPPAC. We discuss related work in Sect. 6 and conclude our work in Sect. 7.

2 PRELIMINARY

In this section, we first recall the background knowledge on the DNN and its local robustness properties. Then, we introduce the scenario optimization method that will be used later. In this following context, we denote x_i as the *i*th entry of a vector $\mathbf{x} \in \mathbb{R}^m$. For $\mathbf{x} \in \mathbb{R}^m$ and $\lambda \in \mathbb{R}$, we define $\mathbf{x} + \lambda$ as $(x_0 + \lambda, \ldots, x_m + \lambda)^\top$. Given $\mathbf{x}, \mathbf{y} \in \mathbb{R}^m$, we write $\mathbf{x} \leq \mathbf{y}$ if $x_i \leq y_i$ for $i = 1, \ldots, m$. We use **0** to denote the zero vector. For $\mathbf{x} \in \mathbb{R}^m$, its L^∞ -norm is defined as $\|\mathbf{x}\|_{\infty} := \max_{1 \leq i \leq m} |x_i|$. We use the notation $B(\hat{\mathbf{x}}, \mathbf{r}) := \{\mathbf{x} \in \mathbb{R}^m \mid \|\mathbf{x} - \hat{\mathbf{x}}\|_{\infty} \leq r\}$ to represent the closed L^∞ -norm ball with the center $\hat{\mathbf{x}} \in \mathbb{R}^m$ and radius r > 0.

2.1 DNNs and Local Robustness

A deep neural network can be characterized as a function $f : \mathbb{R}^m \to \mathbb{R}^n$ with $f = (f_1, \ldots, f_n)^\top$, where f_i denotes the function corresponding to the *i*th output. For classification tasks, a DNN labels an input x with the output dimension having the largest score, denoted by $C_f(x) := \arg \max_{1 \le i \le n} f_i(x)$. A DNN is composed by multiple

Anon

layers: the input layer, followed by several hidden layers and an output layer in the end. A hidden layer applies an affine function or a non-linear activation function on the output of previous layers. The function f is the composition of the transformations between layers.

Example 2.1. Fig. 1 illustrates a fully connected neural network (FNN) that is a DNN, where each node (i.e., neuron) is connected with all nodes from the previous layer. Each neuron has an activation value that is calculated as the weighted sum of previous layer's neuron activations, plus a bias. The weight and bias parameters are highlighted on the edges and nodes respectively. For a hidden neuron, this activation value is often followed by e.g., a ReLU function that rectifies any negative value into 0. Overall, the neural network in Fig. 1 characterizes a function $f : \mathbb{R}^2 \to \mathbb{R}^2$. For an input $\mathbf{x} = (x_1, x_2)^\top \in [-1, 1]^2$, we have $f(\mathbf{x}) = (f_1(\mathbf{x}), f_2(\mathbf{x}))^\top$.

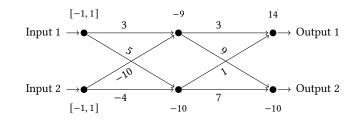


Figure 1: An FNN with two input neurons, two hidden neurons and two output neurons.

For a certain class label ℓ , we define the *targeted score difference function* Δ as

$$\Delta(\mathbf{x}) = (f_1(\mathbf{x}) - f_\ell(\mathbf{x}), \dots, f_n(\mathbf{x}) - f_\ell(\mathbf{x}))^\top .$$
(1)

For simplicity, we ignore the entry $f_{\ell}(\mathbf{x}) - f_{\ell}(\mathbf{x})$ and regard the score difference function Δ as a function from \mathbb{R}^m to \mathbb{R}^{n-1} . For any inputs \hat{x} with the class label ℓ , it is clear that $\Delta(\hat{x}) < \mathbf{0}$ if the classification is correct. For simplicity, when considering a L^{∞} -norm ball with the center \hat{x} , we denote by Δ the difference score function with respect to the label of \hat{x} . Then robustness property of a DNN can therefore be defined as below.

Definition 2.2 (DNN robustness). Given a DNN $f : \mathbb{R}^m \to \mathbb{R}^n$, an input $\hat{x} \in \mathbb{R}^m$, and r > 0, we say that f is (locally) robust in $B(\hat{x}, r)$ if for all $x \in B(\hat{x}, r)$, we have $\Delta(x) < 0$.

Intuitively, local robustness ensures the consistency of the behaviour of a given input under certain perturbations. An input $x' \in B(\hat{x}, r)$ that destroys the robustness (i.e. $\Delta(x') \ge 0$) is called an *adversarial example*. Note that this property is very strict so that the corresponding verification problem is NP-complete, and the exact maximum robustness radius cannot be computed efficiently except for very small DNNs. Even estimating a relatively accurate lower bound is difficult and existing sound methods cannot scale to the state-of-the-art DNNs. In order to perform more practical DNN robustness analysis, the property is relaxed by allowing some errors in the sense of probability. Below we recall the definition of *PAC robustness* [5].

Definition 2.3 (PAC robustness). Given a DNN $f : \mathbb{R}^m \to \mathbb{R}^n$, an L_{∞} -norm ball $B(\hat{x}, r)$, a probability measure \mathbb{P} on $B(\hat{x}, r)$, a significance level η , and an error rate ϵ , the DNN f is (η, ϵ) -PAC robust in $B(\hat{x}, r)$ if

$$\mathbb{P}(\Delta(\mathbf{x}) < 0) \ge 1 - \epsilon \tag{2}$$

with confidence $1 - \eta$.

PAC robustness essentially only focuses on the input samples, but mostly ignores the behavioral nature of the original model. When the input space is of high dimension, the boundaries between benign inputs and adversarial inputs will be extremely complex and the required sampling effort will be also challenging. Thus, an accurate estimation of PAC robustness is far from trivial. This motivates us to innovate the PAC robustness with PAC-model robustness in this paper (Sect. 3).

2.2 Scenario Optimization

Scenario optimization is another motivation for DEEPPAC. It has been successfully used in robust control design for solving a class of optimization problems in a statistical sense, by only considering a randomly sampled finite subset of infinitely many convex constraints. The optimization problem can be defined as follows:

$$\min_{\boldsymbol{\gamma} \in \Gamma \subseteq \mathbb{R}^m} \boldsymbol{b}^{\top} \boldsymbol{\gamma}
s.t. f_{\boldsymbol{\omega}}(\boldsymbol{\gamma}) \le 0, \ \forall \boldsymbol{\omega} \in \Omega,$$
(3)

where $f_{\boldsymbol{\omega}}$ is a convex and continuous function over the *m*-dimensional optimization variable $\boldsymbol{\gamma}$ for every $\boldsymbol{\omega} \in \Omega$, and both Ω and Γ are convex and closed. In this work, we also assume that Ω is bounded.

Generally, it is challenging, or even impossible, to solve (3). Calafiore et al. [9] proposed the following scenario approach to provide a solution with a PAC guarantee.

Definition 2.4. Let \mathbb{P} be a probability measure on Ω . The scenario approach to handle the optimization problem (3) is to solve the following problem. We extract *K* independent and identically distributed (i.i.d.) samples $(\omega_i)_{i=1}^K$ from Ω according to the probability measure \mathbb{P} :

$$\min_{\boldsymbol{\gamma} \in \Gamma \subseteq \mathbb{R}^m} \boldsymbol{b}^\top \boldsymbol{\gamma}$$

s.t. $\bigwedge_{i=1}^K f_{\omega_i}(\boldsymbol{\gamma}) \le 0.$ (4)

The scenario approach relaxes the infinitely many constraints in (3) by only considering a finite subset. Previous work (e.g., [10]) has proved a mathematical rigorous relation between the scenario solution and the original constraints in (3).

THEOREM 2.5 ([10]). If (4) is feasible and has a unique optimal solution γ_K^* , and

$$\epsilon \ge \frac{2}{K} (\ln \frac{1}{\eta} + m), \tag{5}$$

where ϵ and η are the pre-defined error rate and the significance level, respectively, then with confidence at least $1 - \eta$, the optimal $\boldsymbol{\gamma}_{K}^{*}$ satisfies all the constraints in Ω but only at most a fraction of probability measure ϵ , i.e., $\mathbb{P}(f_{\omega}(\boldsymbol{\gamma}_{K}^{*}) > 0) \leq \epsilon$. Theorem 2.5 still holds if the uniqueness of the optimal $\boldsymbol{\gamma}_K^*$ is removed, since a unique optimal solution can always be obtained by using the Tie-break rule [9] if multiple optimal solutions exists. Hereafter, we set \mathbb{P} to be $U(\Omega)$, the uniform distribution on Ω . The scenario optimization technique has been exploited in the context of black-box verification for continuous-time dynamical systems in [79]. We will propose an approach based on scenario optimization to verify PAC-model robustness in this paper.

3 PAC-MODEL ROBUSTNESS

The formalisation of the novel concept PAC-model robustness is our first contribution in this work and it is the basis for developing our method. We start from defining a *PAC model*. Let \mathcal{F} be a given set of high dimensional real functions (like affine functions).

Definition 3.1 (PAC model). Let $g : \mathbb{R}^m \to \mathbb{R}^n$, $B \subseteq \mathbb{R}^m$ and \mathbb{P} a probability measure on *B*. Let $\eta, \epsilon \in (0, 1]$ be the given error rate and significance level, respectively. Let $\lambda \ge 0$ be the margin. A function $\tilde{g} : B \to \mathbb{R}^n \in \mathcal{F}$ is a PAC model of g on *B* w.r.t. η , ϵ and λ , denoted by $\tilde{g} \approx_{n,\epsilon,\lambda} g$, if

$$\mathbb{P}(||\widetilde{g}(x) - g(x)||_{\infty} \le \lambda) \ge 1 - \epsilon, \tag{6}$$

with confidence $1 - \eta$.

In Def. 3.1, we have two parameters η and ϵ which bound the maximal significance level and the maximal error rate for the PAC model, respectively. Meanwhile, there is another parameter λ that bounds the margin between the PAC model and the original model. Intuitively, the difference between a PAC model and the original one is bounded under the given error rate ϵ and confidence level η .

For a DNN f, if its PAC model f with the corresponding margin is robust, then f is PAC-model robust. Formally, we have the following definition.

Definition 3.2 (PAC-model robustness). Let $f : \mathbb{R}^m \to \mathbb{R}^n$ be a DNN and Δ the corresponding score difference. Let $\eta, \epsilon \in (0, 1]$ be the given error rate and significance level, respectively. The DNN f is (η, ϵ) -PAC-model robust in $B(\hat{\mathbf{x}}, r)$, if there exists a PAC model $\widetilde{\Delta} \approx_{\eta, \epsilon, \lambda} \Delta$ such that for all $\mathbf{x} \in B(\hat{\mathbf{x}}, r)$,

$$\widetilde{\Delta}(\boldsymbol{x}) + \lambda < \boldsymbol{0}.$$

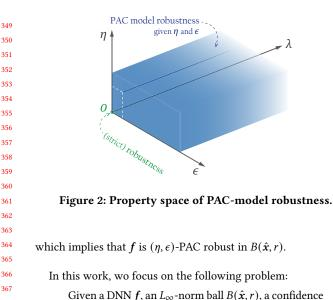
In Fig. 2, we depict the property space of PAC-model robustness, by using the parameters η , ϵ and λ . The properties on the λ -axis are exactly the strict robustness since $\Delta(\mathbf{x})$ is now strictly upperbounded by $\widetilde{\Delta}(\mathbf{x}) + \lambda$. Intuitively, for fixed η and ϵ , a smaller margin λ indicates that the PAC model $\widetilde{\Delta}(\mathbf{x})$ is more similar to the original one $\Delta(\mathbf{x})$, and more likely to imply a stronger PAC-model robustness property. To estimate the maximum robustness radius more accurately, we intend to compute a PAC model with the margin λ as small as possible. Moreover, the proposed PAC-model robustness is stronger than PAC robustness, which is proved by the following proposition.

PROPOSITION 3.3. If a DNN f is (η, ϵ) -PAC-model robust in $B(\hat{x}, r)$, then it is (η, ϵ) -PAC robust in $B(\hat{x}, r)$.

PROOF. With confidence $1 - \eta$ we have

$$\begin{split} \mathbb{P}(\Delta(x) \leq \mathbf{0}) \geq \mathbb{P}(\Delta(x) \leq \widetilde{\Delta}(x) + \lambda) \\ \geq \mathbb{P}(||\widetilde{\Delta}(x) - \Delta(x)||_{\infty} \leq \lambda) \geq 1 - \epsilon, \end{split}$$

ICSE 2022, May 21-29, 2022, Pittsburgh, PA, USA



level η, and an error rate ε, we need to determine whether f is (η, ε)-PAC-model robust.
 Before introducing our method, we revisit PAC robustness (Def. 2.3) in our PAC-model robustness theory. Statistical methods like [5] infer PAC robustness from samples and their classification output

infer PAC robustness from samples and their classification output in the given DNN. In our PAC-model robustness framework, these methods simplify the model to a function $\xi : B(\hat{x}, r) \rightarrow \{0, 1\},\$ where 1 refers to the correct classification result and 0 a wrong one, and infer the PAC-model robustness with the constant function $\xi(\mathbf{x}) \equiv 1$ on $B(\hat{\mathbf{x}}, r)$ as the model. In [2], the model is modified to a constant score difference function $\widetilde{\Delta} \equiv c$. These models are too weak to describe the behaviour of a DNN well. It can be predicted that, if we learn a PAC model with an appropriate model, the obtained PAC-model robustness property will be more accurate and practical, and this will be demonstrated in our experiments.

4 METHODOLOGY

In this section, we present our method for analysing the PAC-model robustness of DNNs. The overall framework is shown in Fig. 3. In general, our method comprises of three stages: sampling, learning, and analysing.

- S1: We sample the input region $B(\hat{x}, r)$ and obtain the corresponding values of the score difference function Δ .
- S2: We learn a PAC model $\overline{\Delta}(x) \approx_{\eta,\epsilon,\lambda} \Delta(x)$ of the score difference function from the samples.
- S3: We analyse whether $\overline{\Delta}(x) + \lambda$ is always negative in the region $B(\hat{x}, r)$ by computing its maximal values.

From the description above, we see it is a black-box method since we only use the samples in the neighbour and their corresponding outputs to construct the PAC model. So, the independence from the structure and the size of original models bring the good scalability and efficiency. Moreover, by model learning, we essentially recon-structing the behavior of the original model in the region from the score differences of these samples. So, more potential information of the original model is used in our analysis, which supports us to obtain more accurate results.

Note that our framework is constructive, and the PAC model and its maximal points in the region will be constructed concretely during the analysis. Then, we can obtain the maximal values of the PAC model, and infer that the original DNN satisfies the PAC-model robustness when all maximal values are negative. Thus, DEEPPAC can be considered as a sound approach to verify the PAC-model robustness.

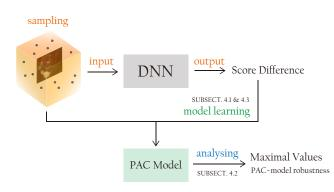


Figure 3: Framework of PAC-model robustness analysis base on model learning

4.1 Learning a PAC Model

To obtain a PAC model of the original score difference function $\Delta(\mathbf{x})$, we first create a function template, and then determine its parameters by model learning from the samples. Hereafter, we set \mathcal{F} to be the set of affine functions, and consider the PAC model $\widetilde{\Delta}(\mathbf{x})$ to be an affine function with bounded coefficients. A reason for choosing an affine template is that the behaviours of a DNN in a small L^{∞} -norm ball $B(\hat{\mathbf{x}}, r)$ are very similar to some affine function [51], due to the almost everywhere differentiability of DNNs. In other words, an affine function can approximate the original model well enough in most cases to maintain the accuracy of our robustness analysis. Specifically, for the *i*th dimension of the DNN output layer, we set $\widetilde{\Delta}_i(\mathbf{x}) = c_i^{\top} \mathbf{x} = c_{i,0} + c_{i,1} x_1 + \cdots + c_{i,m} x_m$. With extracting a set of *K* independent and identically distributed samples $\hat{X} \subseteq B(\hat{\mathbf{x}}, r)$, we construct the following optimisation problem for learning the affine PAC model $\widetilde{\Delta}(\mathbf{x})$.

s.t.
$$\begin{aligned} \min_{\substack{\lambda \ge 0}} \lambda \\ -\lambda \le \mathbf{c}_i^\top \mathbf{x} - \Delta_i(\mathbf{x}) \le \lambda, \quad \forall \mathbf{x} \in \hat{X}, \ i \ne \ell, \\ L \le c_{i,k} \le U, \qquad i \ne \ell, k = 0, \dots, m. \end{aligned}$$
 (7)

In the above formulation of PAC model learning, the problem boils down to a linear programming (LP) optimisation. We reuse λ to denote the optimal solution, and $\widetilde{\Delta}_i$ to be the function whose coefficients c_i are instantiated according to the optimal solution λ . Specifically, we aim to compute a PAC model $\widetilde{\Delta}$ of Δ . By Theorem 2.5, the confidence and the error rate can be ensured by a sufficiently large number of samples. Namely, to make (6) hold with confidence $1-\eta$, we can choose any $K \geq \frac{2}{\epsilon} (\ln \frac{1}{\eta} + (m+1)(n-1)+1)$ corresponding to the number of the variables in (7).

For fixed η and ϵ , the number of samples *K* is in *O*(*mn*), so the LP problem (7) contains *O*(*mn*) variables and *O*(*mn*²) constraints.

Therefore, the computational cost of the above LP-based approach can quickly become prohibitive with increasing the dimension of input and output.

Example 4.1. For the MNIST dataset there is the input dimension $m = 28 \times 28 = 784$ and output dimension n = 10. Even for $\eta = 0.001$, $\epsilon = 0.4$, we need to solve an LP problem with 7, 065 variables and more than 630, 000 constraints, which takes up too much space (memory out with 10GB memory).

To further make the PAC model learning scale better with highdimensional input and output, we will consider several optimisations to reduce the complexity of the LP problem in Section 4.3.

From the LP formulation in Eq. (7), it can be seen that the PAC model learning is based on the sampling set \hat{X} instead of the norm ball $B(\hat{x}, r)$. That is, though in this paper, for simplicity, $B(\hat{x}, r)$ is assumed to be an L^{∞} -norm ball, our method also works with L^{p} -norm robustness with $1 \le p < \infty$.

4.2 Analysing the PAC Model

We just detailed how to synthesise a PAC model $\tilde{\Delta}$ of the score difference function Δ . When the optimisation problem in (7) is solved, we obtain the PAC model $\tilde{\Delta}(x) \approx_{\eta,\epsilon,\lambda} \Delta(x)$ of the score difference function. Namely, $\tilde{\Delta}(x) \pm \lambda$ is the approximated upper and lower bound of the score difference function Δ with the PAC guarantee. As aforementioned, all maximal values of $\tilde{\Delta} + \lambda$ being negative implies the PAC-model robustness of the original DNN. According to the monotonicity of affine functions, it is not hard to compute the maximum point $\check{x}^{(i)}$ of $\tilde{\Delta}_i(x)$ in the region $B(\hat{x}, r)$. Specifically, for $\tilde{\Delta}_i(x)$ in the form of $c_0 + \sum_{j=1}^m c_j x_j$, we can infer its maximum point directly as

$$\check{\mathbf{x}}_{j}^{(i)} = \begin{cases} \hat{\mathbf{x}}_{j} + r, & c_{j} > 0, \\ \hat{\mathbf{x}}_{j} - r, & c_{j} \le 0. \end{cases}$$

Note that the choice of $\check{\mathbf{x}}_{j}^{(i)}$ is arbitrary for the case $c_{j} = 0$. Here, we choose $\hat{\mathbf{x}}_{j} - r$ as an instance. Then let $\check{\mathbf{x}}$ be the $\check{\mathbf{x}}^{(i)}$ corresponding to the maximum $\widetilde{\Delta}_{i}(\check{\mathbf{x}}^{(i)})$, and the PAC-model robustness of the original DNN immediately follows if $\widetilde{\Delta}(\check{\mathbf{x}}) + \lambda < \mathbf{0}$. Besides, each $\check{\mathbf{x}}^{(i)}$ is a potential adversarial example attacking the original DNN with the classification label *i*, which can be further validated by checking the sign of $\Delta_{i}(\check{\mathbf{x}}^{(i)})$.

Example 4.2. We consider the neural network in Fig. 1. Given an input $\hat{\mathbf{x}} = (0, 0)^{\top}$, the classification label is $C_f(\hat{\mathbf{x}}) = 1$. The network is robust if $f_2(\mathbf{x}) < f_1(\mathbf{x})$ for $\mathbf{x} \in B(\hat{\mathbf{x}}, 1)$, or equivalently, $f_2(\mathbf{x}) - f_1(\mathbf{x}) < 0$. Thus, our goal is to apply the scenario approach to learn the score difference $\Delta(\mathbf{x}) = f_2(\mathbf{x}) - f_1(\mathbf{x})$. In this example, we take the approximating function of the form $\widetilde{\Delta}(\mathbf{x}) = c_0 + c_1 x_1 + c_2 x_2$ with constant parameters $c_0, c_1, c_2 \in [-100, 100]$ to be synthesised. For ease of exposition, we denote $\mathbf{c} = (c_1, c_2, c_3)^{\top}$.

We attempt to approximate $\Delta(\mathbf{x})$ by minimising the absolute difference between it and the approximating function $\widetilde{\Delta}(\mathbf{x})$. This

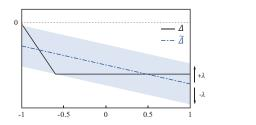


Figure 4: The functions Δ and $\widetilde{\Delta}$ in x_2 are depicted by fixing $x_1 = 1$. It is marked red where $\Delta(x)$ is not bounded by $\widetilde{\Delta}(x) \pm \lambda$.

process can be characterised as an optimisation problem:

$$\min_{\substack{\boldsymbol{c},\boldsymbol{\lambda}\\\boldsymbol{c},\boldsymbol{\lambda}}} \begin{array}{l} \min \boldsymbol{\lambda}\\ \text{s.t.} \quad |\widetilde{\Delta}(\boldsymbol{x}) - \Delta(\boldsymbol{x})| \leq \boldsymbol{\lambda}, \quad \forall \boldsymbol{x} \in [-1,1]^2, \\ \boldsymbol{c} \in [-100,100]^3, \\ \boldsymbol{\lambda} \in [-100,100]. \end{array} \tag{8}$$

To apply the scenario approach, we first need to extract a set of *K* independent and identically distributed samples $\hat{X} \subseteq [-1, 1]^2$, and then reduce the optimisation problem (8) to the linear programming problem by replacing the quantifier $\forall x \in [-1, 1]^2$ with $\forall x \in \hat{X}$ in the constraints. Theorem 2.5 indicates that at least $\lceil \frac{2}{\epsilon} (\ln \frac{1}{\eta} + 4) \rceil$ samples are required to guarantee the error rate within ϵ , i.e. $\mathbb{P}(|\tilde{\Delta}(x) - \Delta(x)| \le \lambda) \ge 1 - \epsilon$, with confidence $1 - \eta$.

Taking the error rate $\epsilon = 0.01$ and the confidence $1 - \eta = 99.9\%$, we need (at least) K = 2182 samples in $[-1, 1]^2$. By solving the resulting linear program again, we obtain $c_0 = -22.4051$, $c_1 = 2.800$, $c_2 = -9.095$, and $\lambda = 9.821$.

For illustration, we restrict $x_1 = 1$, and depict the functions Δ and $\widetilde{\Delta}$ in Fig. 4. Our goal is to verify that the first output is always larger than the second, i.e., $\Delta(\mathbf{x}) = f_2(\mathbf{x}) - f_1(\mathbf{x}) < 0$. As described above, according to the signs of the coefficients of $\widetilde{\Delta}$, we obtain that $\widetilde{\Delta}(\mathbf{x})$ attains the maximum value at $\mathbf{x} = (1, -1)^{\top}$ in $[-1, 1]^2$. Therefore, the network is PAC-model robustness.

4.3 Strategies for Practical Analysis

We regard efficiency and scalability as the key factor for achieving practical analysis of DNN robustness. In the following, we propose three practical PAC-model robustness analysis techniques.

4.3.1 Component-based learning. As stated in Section 4.1, the complexity of solving (7) can be still high, so we propose componentbased learning to reduce the complexity. As before, we use $\tilde{\Delta}_i$ to approximate $\Delta_i(\mathbf{x}) = f_i(\mathbf{x}) - f_\ell(\mathbf{x})$ for each *i* with the same template. The idea is to learn the functions $\Delta_1, \ldots, \Delta_n$ separately, and then combine the solutions together. Instead of solving a single large LP problem, we deal with (n-1) individual smaller LP problems, each with O(m) linear constraints. As a result, we have $\tilde{\Delta}_i(\mathbf{x}) \approx_{\eta,\epsilon,\lambda_i} \Delta_i(\mathbf{x})$, from which we can only deduce that

$$\mathbb{P}\Big(\bigwedge_{i\neq\ell}|\widetilde{\Delta}_i(\boldsymbol{x})-\Delta_i(\boldsymbol{x})|\leq\lambda_i\Big)\geq 1-(n-1)\epsilon$$

with the confidence decreasing to at most $1 - (n - 1)\eta$. To guarantee the error rate at least ϵ and the confidence at least $1 - \eta$, we

need to recompute the error λ between $\Delta(x)$ and $\Delta(x)$. Specifically, we solve the following optimisation problem constructed by resampling:

 $\min_{\substack{\lambda \\ \text{s.t.}}} |\widetilde{\Delta}_{i}(\mathbf{x}) - \Delta_{i}(\mathbf{x})| \leq \lambda, \qquad (9) \\ \forall \mathbf{x} \in \widehat{X}, i \neq \ell.$

where \hat{X} is a set of *K* i.i.d samples with $K \ge \frac{2}{\epsilon} (\ln \frac{1}{\eta} + 1)$. Applying

Theorem 2.5 again, we have $\widetilde{\Delta}(\mathbf{x}) \approx_{\eta,\epsilon,\lambda} \Delta(\mathbf{x})$ as desired.

We have already relaxed the optimisation problem (7) into a family of (n - 1) small-scale LP problems. If *n* is too large (e.g. for Imagenet with 1000 classes), we can also consider the untargeted score difference function $\Delta_u(x) = f_\ell(x) - \max_{i \neq l} f_i(x)$. By adopting the untargeted score difference function, the number of the LP problems is reduced to one. The untargeted score difference function improves the efficiency at expense of the loss of linearity, which harms the accuracy of the affine model.

4.3.2 Focused learning. In this part, our goal is to reduce the complexity further by dividing the learning procedure into two phases with different fineness: i) in the first phase, we use a small set of samples to extract coefficients with big absolute values; and ii) these coefficients are "focused" in the second phase, in which we use more samples to refine them. In this way, we reduce the number of variables overall, and we call it *focused learning*, which namely refers to focusing the model learning procedure on important features. It is embedded in the component learning procedure.

The main idea of focused learning is depicted below:

- (1) First learning phase: We extract K⁽¹⁾ i.i.d. samples from the input region B(x̂, r). We first learn Δ_i on the K⁽¹⁾ samples. Thus, our LP problems have O(K⁽¹⁾) constraints with O(m) variables. For large datasets like ImageNet, the resulting LP problem is still too large. We use efficient learning algorithms such as linear regression (ordinary least squares) to boost the first learning phase on these large datasets.
- (2) *Key feature extraction:* After solving the LP problem (or the linear regression for large datasets), we synthesise $\widetilde{\Delta}_i^{(1)}$ as the approximating function. Let $KeyF_i(\kappa) \subseteq \{1, x_1, \ldots, x_m\}$ denote the set of extracted key features for the *i*th component corresponding to the κ coefficients with the largest absolute values in $\widetilde{\Delta}_i^{(1)}$.
- (3) Focused learning phase: We extract K⁽²⁾ i.i.d. samples from B(x̂, r). For these samples, we generate constraints only for our key features in KeyF_i(κ) by fixing the other coefficients using those in Δ̃⁽¹⁾_i, and thus the number of the undetermined coefficients is bounded by κ. By solving an LP problem comprised of these constraints, we finally determine the coefficients of the features in KeyF_i(κ).

We can determine the sample size $K^{(2)}$ and the number of key features κ satisfying

$$\kappa \leq rac{K^{(2)}\epsilon}{2} - \ln rac{1}{\eta} - 1$$
 ,

which can be easily inferred from Theorem 2.5. It is worth men-tioning that, focused learning not only significantly improves the

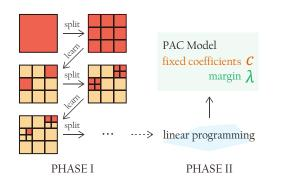


Figure 5: A workflow of the stepwise splitting procedure. The red color indicates the significant grids whose coefficients will be further refined, while the yellow color indicates the grids whose coefficients have been determined.

efficiency, but it also makes our approach insensitive to confidence level η and error rate ϵ , because the first phase in focused learning can provide a highly precise model, and a small number of samples are sufficient to learn the PAC model in the second phase. This will be validated in our experiments.

4.3.3 Stepwise splitting. When the dimensionality of the input space is very high (e.g., ImageNet), The first learning phase of focused learning requires constraints generated by tons of samples to make precise predictions on the key features, which is very hard and even impossible to be directly solved. For achieving better scalability, we partition the dimensions of input $\{1, \ldots, m\}$ into groups $\{G_k\}$. In an affine model $\widetilde{\Delta}_i$, for the variables with undetermined coefficients in each certain group G_k , they share the same coefficient c_k . Namely, we use $c_k \cdot \sum_{i \in G_k} x_i$ to construct the affine terms for these x_i . Then, a coarse model can be learned.

We compose the refinement into the procedure of focused learning aforementioned (See Fig. 5). Specifically, after a coarse model being learned, we fix the coefficients for the insignificant groups and extract the key groups. The key groups are then further refined, and their coefficients are renewed by learning on a new batch of samples. We repeat this procedure iteratively until most coefficients of the affine model are fixed, and then we invoke linear programming to compute the rest coefficients and the margin. This iterative refinement can be regarded as multi-stage focused learning with different fineness.

In particular, for a colour image, we can use the grid to divide its pixels into groups. The image has three channels corresponding to the red, green and blue levels. As a result, each grid will generate 3 groups matching these channels, i.e. $G_{k,R}$, $G_{k,G}$, and $G_{k,B}$. Here, we determine the significance of a grid with the L^2 -norm of the coefficients of its groups, i.e. $(c_{k,R}^2 + c_{k,G}^2 + c_{k,B}^2)^{\frac{1}{2}}$. Then the key groups (saying corresponding to the top 25% significant grids) will be further refined in the subsequent procedure. On ImageNet, we initially divide the image into 32×32 grids, with each grid of the size 7×7 . In each refinement iteration, we split each significant grid into 4 sub-grids (see Fig. 5). We perform 6 iterations of such refinement and use 20 000 samples in each iteration. An example

Towards Practical Robustness Analysis for DNNs based on PAC-Model Learning

on stepwise splitting of an ImageNet image can be found in Fig. 8 in Sect. 5.3.

5 EXPERIMENTAL EVALUATION

In this section, we evaluate our PAC-model robustness verification method. We implement our algorithm as a prototype called DEEPPAC. Its implementation is based on Python 3.7.8. We use CVXPY [14] as the modeling language for linear programming and GUROBI [25] as the LP solver. Experiments were conducted on a Windows 10 PC with Intel i7 8700, GTX 1660Ti, and 16G RAM. Three datasets MNIST [35], CIFAR-10 [34], and ImageNet [55] and 20 DNN models trained from them are used in the evaluation. The details are in Tab. 1. We invoke our component-based learning and focused learning for all evaluations, and apply stepwise splitting for the experiment on ImageNet. All the implementation and data used in this section are publicly available¹.

In the following, we are going to answer the research questions below.

- **RQ1:** Can DEEPPAC evaluate local robustness of a DNN more effectively comparing with the state-of-the-art?
- **RQ2:** Can DEEPPAC retain a reasonable accuracy with higher significance, higher error rate, and/or fewer samples?
- **RQ3:** Is DEEPPAC scalable to DNNs with complex structure and high dimensional input?
- **RQ4:** Is there a underlying relation between DNN local robustness verification and DNN testing (especially the test selection)?

5.1 Comparison on Precision

We first apply DEEPPAC for evaluating DNN local robustness by computing the maximum robustness radius and compare DEEPPAC with the state-of-the-art statistical verification tool PROVERO [5], which verifies PAC robustness by statistical hypothesis testing. A DNN verification tool returns true or false for robustness of a DNN given a specified radius value. A binary search will be conducted for finding the maximum robustness radius. For both DEEPPAC and PROVERO, we set the error rate $\epsilon = 0.01$ and the significance level $\eta = 0.001$. We set $K^{(1)} = 2000$ and $K^{(2)} = 8000$ for DEEPPAC.

In addition, we apply ERAN [58] and PGD [42] to bound the exact maximum radius from below and from above, respectively. ERAN is a state-of-the-art DNN formal verification tool based on abstract interpretation, and PGD is a popular adversarial attack algorithm. Note that exact robustness verification SMT tools like Marabou [32] cannot scale to the benchmarks used in our experiment.

We run all the tools on the first 12 DNN models in Tab. 1 and the detailed results are recorded in Fig. 6. In all cases, the maximum ro-bustness radius estimated by the PROVERO is far larger than those computed by other tools. In most cases, PROVERO ends up with a maximum robustness radius over 100 (out of 255), which is even larger than the upper bound identified by PGD. This indicates that, while a DNN is proved to be PAC robust by PROVERO, adversarial inputs can be still rather easily found within the verified bound. In contrast, DEEPPAC estimates the maximum robustness radius more accurately, which falls in between the results from ERAN and PGD. Since the range between the estimation of ERAN and PGD

Dataset	Network	Defense	#Param	Source
	FNN1		44.86 K	
	FNN2		99.71 K	
	FNN3		239.41 K	
	FNN4		360.01 K	
	FNN5		480.61 K	1
MNIST	FNN6		1.65 M]
WIND I	CNN1	—		
	CNN2	DiffAI	89.61 K	
	CNN3	PGD		
	CNN4	—		
	CNN5	PGD, $\varepsilon = 0.1$	1.59 M	ERAN
	CNN6	PGD, $\varepsilon = 0.3$		
	CNN1	PGD	125.32 K	
	CNN2	PGD, $\varepsilon = 2/255$	2.07 M	
CIFAR-10	CNN3		2.07 101	
CITAR-10	ResNet18		11.17 M	
	ResNet50	PGD, $\varepsilon = 8/255$	23.52 M	-
	ResNet152		58.16 M	
ImageNet	ResNet50a	PGD, $\varepsilon = 4/255$	25.56 M	Madry
magervet	ResNet50b	PGD, $\varepsilon = 8/255$	23.30 M	

Table 1: Datasets and DNNs used in our evaluation. The convolutional neural networks (CNN) for MNIST and CIFAR-10 are from ERAN [59]. The ResNet50 networks for ImageNet are from the python library "Robustness" [18] produced by MadryLab. The rest networks are trained by ourselves.

contains the exact maximum robustness radius, we conclude that DEEPPAC is a more accurate tool than PROVERO to analyse local robustness of DNNs.

DEEPPAC also successfully distinguishes robust DNN models from non-robust ones. It tells that the CNNs, especially the ones with defence mechanisms, are more robust against adversarial perturbations. For instance, 24 out of 25 images have a larger maximum robustness radius on CNN1 than on FNN1, and 21 images have a larger maximum robustness radius on CNN2 than on CNN1.

Other than the maximum robustness radius for a fixed input, the overall robustness of a DNN, subject to some radius value, can be denoted by the rate of the inputs being robust in a dataset, called "robustness rate". In Fig. 7, we show the robustness rate of 100 input images estimated by different tools on the 3 CIFAR-10 CNNs. Here, we set $K^{(1)} = 20\,000$ and $K^{(2)} = 10\,000$.

PROVERO, similarly to the earlier experiment outcome, results in robustness rate which is even higher than the upper bound estimation from the PGD attack, and its robustness rate result hardly changes when the robustness radius increases. All such comparisons reveal the limitations of using DNN PAC robustness (by PROVERO) that the verified results are not tight enough.

ERAN is a sound verification method, and the robustness rate verified by it is a strict lower bound of the exact result. However, this lower bound could be too conservative and ERAN quickly becomes not usable. In the experiments, we find that it is hard for ERAN to verify a robustness radius greater than or equal to 4 (out of 255).

 ⁷⁵² ¹https://drive.google.com/file/d/1XwhSzKAMh0ByxTLjoAoP5vqXanereu3v/view?
 ⁷⁵³ usp=sharing (Anonymous)

ICSE 2022, May 21-29, 2022, Pittsburgh, PA, USA

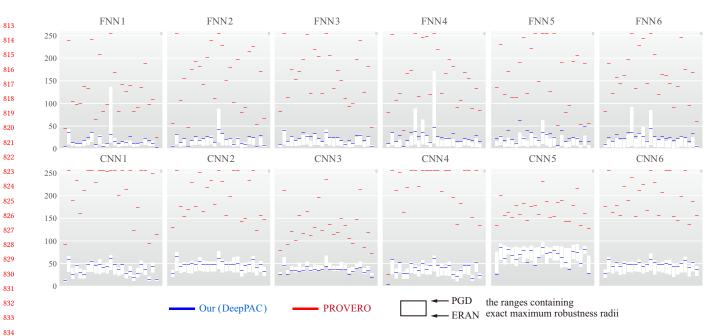


Figure 6: Each dash represents the maximum robustness radius for an input estimated by DEEPPAC (blue) or PROVERO (red), while each bar (white) gives an interval containing the exact maximum robustness radius, whose lower bound and upper bound are computed by ERAN and PGD, respectively.

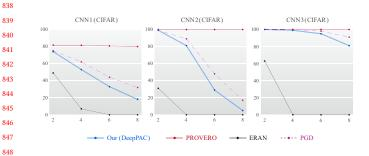


Figure 7: Robustness rate of different CNNs under the radius of 2, 4, 6, and 8 on CIFAR-10.

DEEPPAC verifies greater robustness rate and larger robustness radius, with high confidence and low error rate. Its results fall safely into the range bounded by ERAN and PGD. We advocate DEEPPAC as a more practical DNN robustness analysis technique. It is shown in our experiments that, though DEEPPAC does not enforce 100% guarantee, it can be applied into a wider range of adversarial settings (in contrast to ERAN) and the PAC-model verification results by DEEPPAC can be more trusted (in contrast to PROVERO) with quantified confidence (in contrast to PGD).

Answer RQ1: The maximum robustness radius estimated by DEEPPAC is more precise than that by PROVERO, and our DEEPPAC is a more practical DNN robustness analysis method.

5.2 DEEPPAC with Different Parameters

In this part, we experiment the three key parameters in DEEPPAC: the error rate ϵ , the confidence level η , and the number of samples

 $K^{(1)}$ in the first learning phase. The parameters η and ϵ control the precision between the PAC model and the original model. The number of samples $K^{(1)}$ determines the accuracy of the first learning phase. We evaluate DEEPPAC under different parameters to check the variation of the maximal robustness radius. We set either $K^{(1)} = 20000$ or $K^{(1)} = 5000$ in our evaluation and three combinations of the parameters (ϵ, η) : (0.01, 0.001), (0.1, 0.001), and (0.01, 0.1). Here, we fix the number of key features to be fifty, i.e. $\kappa = 50$, and calculate the corresponding number of samples $K^{(2)}$ in the focused learning phase.

The results are presented in Tab. 2. DEEPPAC reveals some DNN robustness insights that were not achievable by other verification work. It is shown that, the DNNs (the ResNet family experimented) can be more robust than many may think. The maximum robustness radius remains the same or slightly alters, along with the error rate η and significance level ϵ varying. This observation also confirms that the affine model used in DEEPPAC abstraction converges well, and the resulting error bound is even smaller than the specified (large) error bound. Please refer to Sect. 4.1 for more details.

DEEPPAC is also tolerant enough with a small sampling size. When the number of samples in the first learning phase decreases from $K^{(1)} = 20,000$ to $K^{(1)} = 5,000$, we can observe a minor decrease of the maximal robustness radius estimation. Recall that we utilise the learned model in the first phase of focused learning to extract the key features and provide coefficients to the less important features. When the sampling number decreases, the learned model would be less precise and thus make vague predictions on key features and make the resulting affine model shift from the original model. As a result, the maximum robustness radius can be smaller when we reduce the number of sampling in the first phase.

88(

In practice, as it is shown by the results in Tab. 2, we do not observe a sudden drop of the DEEPPAC results when using a much smaller sampling size.

			ı	j, ϵ and	$K^{(1)}$		
Input Image	Network	0.01,0	0.001	0.1,0	.001	0.01,	0.1
		20K	5K	20K	5K	20K	5K
	ResNet18	5	4	5	4	5	4
123	ResNet50	8	8	8	8	9	8
2.54	ResNet152	5	5	5	5	5	5
	ResNet18	16	14	15	14	15	14
	ResNet50	12	11	12	12	12	11
- 0.00	ResNet152	10	9	10	9	10	9
	ResNet18	11	10	11	10	11	10
and the second	ResNet50	6	5	6	5	6	5
	ResNet152	9	8	9	8	9	8
and a state of the	ResNet18	1	1	1	1	1	1
3 40 34	ResNet50	3	3	3	3	3	3
C NO	ResNet152 6 5 6 5	6	5				
C. Staller	ResNet18	16	13	16	14	16 1	14
(1.11) C	ResNet50 17 15	17	15	17	15		
-Land Onto	ResNet152	12	10	12	10	12	10

Table 2: The maximum robustness radius estimated by DEEP-PAC on CIFAR-10 dataset using different parameters, i.e. significance level η , error rate ϵ , and the number of samples in the first learning phase $K^{(1)}$.

Answer RQ2: DEEPPAC shows good tolerance to different configurations of its parameters such as the error rate ϵ , the confidence level η , and the number of samples $K^{(1)}$.

5.3 Scalability

Robustness verification is a well-known difficult problem on complex networks with high-dimensional data. Most qualitative verification methods meet a bottleneck in the size and structure of the DNN. The fastest abstract domain in ERAN is GPUPoly [45], a GPU accelerated version of DeepPoly. The GPUPoly can verify a ResNet18 model on the CIFAR-10 dataset with an average time of 1 021 seconds under the support of an Nvidia Tesla V100 GPU. To the best of our knowledge, ERAN does not support models on ImageNet, which makes it limited in real-life scenarios. The statistical methods alleviate this dilemma and extend their use further. The state-of-the-art PAC robustness verifier PROVERO needs to draw 737 297 samples for VGG16 and 722 979 samples for VGG19 on average for each verification case on ImageNet. The average running time is near 2208.9 seconds and 2168.9 seconds (0.003 seconds per sample) under the support of an Nvidia Tesla V100 GPU. We will show that DEEPPAC can verify the tighter PAC-model robustness on ImageNet with less samples and time on much larger ResNet50 models.

In this experiment, we apply DEEPPAC to the start-of-the-art DNN with high resolution ImageNet input images. The two ResNet50 networks are from the python package named "robustness" [18]. We check PAC-model robustness of the two DNNs with the same radius 4 (out of 255). The first evaluation is on a subset of ImageNet images from 10 classes [27]. The second one includes ImageNet images of all 1,000 classes and the untargeted score difference function is configured for DEEPPAC. To deal with ImageNet, the stepwise splitting mechanism in Sect. 4.3.3 is adopted. An illustrating example of the stepwise splitting is given in Fig. 8. As we expect, the splitting refinement procedure successfully identifies the significant features of a golf ball, i.e. the boundary and the logo. It maintains the accuracy of the learned model with much less running time. The results are shown in Tab. 3.

For the 10-class setup, we evaluate the PAC-model robustness on 20 images and it takes less than 1800 seconds on each case. DEEP-PAC finds out 13 and 12 cases PAC-model robust for ResNet50a and ResNet50b, respectively. Because the two models have been defensed, when we perform the PGD attack, no adversarial examples were found on these images, which means that PGD gives no conclusion for this robustness evaluation. For the 1000-class dataset, the untargeted version of DEEPPAC has even better efficiency with the running time of less than 800 seconds each, which mainly benefits from reducing the score difference function to the untargeted one. DEEPPAC proves 10 and 6 out of 50 cases to be PAC-model robust on the 1000-class setup, respectively. For both setups, DEEPPAC uses 121 600 samples to learn a PAC model effectively.

Method	Network	Robust	Min	Max	Avg
Targeted	ResNet50a	13/20	1736.5	1768.8	1751.8
(10 classes)	ResNet50b	12/20	1722.1	1781.5	1746.5
Untargeted	ResNet50a	10/50	779.2	785.3	781.7
(1000 classes)	ResNet50b	6/50	775.7	783.8	778.3

Table 3: The performance of DEEPPAC analysing the two ResNet50 models for ImageNet. "Robust" represents the robustness rate. "Min", "Max", and "Avg" are the minimum, maximum, and average of the running time (second), respectively.

Answer RQ3: The DEEPPAC robustness analysis scales well to complex DNNs with high-dimensional data like ImageNet, which is not achieved by previous formal verification tools. It shows superiority to PROVERO in both running time and the number of samples.

5.4 Relation with Testing Prioritising Metric

We also believe that there is a positive impact from practical DNN verification work like DEEPPAC on DNN testing. For example, the tool DEEPGINI uses Gini index, which measures the confidence of

1058

1059

1060

1061

1062

1063

1064

1065

1066

1067

1083

1084

1085

1086

1087

1088

1089

1090

1091 1092

1093

1094

1095

1096

1097

1098

1099

1100

1101

1102

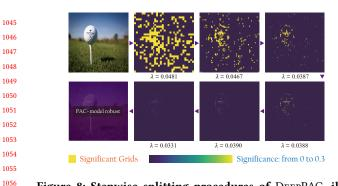


Figure 8: Stepwise splitting procedures of DEEPPAC, illustrated by heatmaps of grid significance. Top 25% significant grids are colored yellow in the heatmap, which is split and refined iteratively. The margin λ of different refinement stage is under the heatmap.

a DNN prediction on the corresponding input, to sort the testing inputs. In Tab. 4, we report the Pearson correlation coefficient between the DEEPGINI indices and the maximal robustness radii obtained by DEEPPAC, ERAN and PROVERO from the experiment in Sect. 5.1.

1068 As in Tab. 4, the maximum robustness radius is correlated to the 1069 DEEPGINI index, a larger absolute value of the coefficient implies 1070 a stronger correlation. It reveals the data that has low prediction 1071 confidence is also prone to be lack robustness. From this phenome-1072 non, we believe DeepGini can be also helpful in data selection for 1073 robustness analysis. Interestingly, the maximum robustness radius computed by our DEEPPAC has higher correlations with DEEPGINI 1074 1075 index on the CNNs, which are more complex, than on FNNs. Fur-1076 thermore, DEEPPAC shows the strongest correlation on the CNNs 1077 trained with defense mechanisms, while the correlation between 1078 PROVERO or ERAN and DEEPGINI is relatively weak on these net-1079 works. Intuitively, complex models with defense are expected to 1080 be more robust. Again, we regard this comparison result as the 1081 evidence from DNN testing to support the superior of DEEPPAC 1082 over other DNN verification tools.

> Answer RQ4: The maximum robustness radius estimated by DEEPPAC, ERAN, and PROVERO are all correlated to the DEEP-GINI index, where DEEPPAC and DEEPGINI show the strongest correlation on robust models.

RELATED WORK 6

Here we discuss more results on the verification, adversarial attacks and testing for DNNs. A number of formal verification techniques have been proposed for DNNs, including constraint-solving [8, 16, 19, 22, 24, 31, 38, 46], abstract interpretation [21, 36, 57, 58, 82], layerby-layer exhaustive search [28], global optimisation [15, 53, 54], convex relaxation [30, 48, 49], functional approximation [74], reduction to two-player games [75, 77], and star-set-based abstraction [64, 65]. Sampling-based methods are adopted to probabilistic robustness verification in [2, 3, 12, 44, 72, 73]. Most of them provide sound DNN robustness estimation in the form of a norm ball, but typically for very small networks or with pessimistic estimation of the norm ball radius. By contrast, statistical methods [5, 6, 11, 43, 72, 73, 76] are

Network	DeepPAC	ERAN	PROVERO
FNN1	-0.3628	-0.3437	-0.3968
FNN2	-0.4851	-0.4353	-0.5142
FNN3	-0.4174	-0.3677	-0.4223
FNN4	-0.5264	-0.4722	-0.5234
FNN5	-0.4465	-0.6016	-0.5916
FNN6	-0.4538	-0.2747	-0.3949
CNN1	-0.7340	-0.7345	-0.8223
CNN2 \star	-0.6482	-0.6478	-0.4527
CNN3 ★	-0.7216	-0.6728	-0.5218
CNN4	-0.6035	-0.6127	-0.7771
CNN5 \star	-0.7448	-0.6833	-0.3874
CNN6 \star	-0.6498	-0.6094	-0.4763

Table 4: The Pearson correlation coefficient between the maximum robustness radius estimation and the DeepGini index. The DNNs are marked by "*" if they are trained with defense mechanisms.

more efficient and scalable when the structure of DNNs is complex. The primary difference between these methods and DEEPPAC is that our method is model-based and thus more accurate. We use samples to learn a relatively simple model of the DNN with the PAC guarantee via scenario optimisation and gain more insights to the analysis of adversarial robustness. The generation of adversarial inputs [62] itself has been widely studies by a rich literature of adversarial attack methods. Some most well-known robustness attack methods include Fast Gradient Sign [23], Jacobian-based saliency map approach [47], C&W attack [13], etc. Though adversarial attack methods generate adversarial inputs efficiently, they cannot enforce guarantee of any form for the DNN robustness. Testing is still the primary approach for certifying the use of software products and services. In recent years, significant work has been done for the testing for DNNs such as test coverage criteria specialised for DNNS [33, 39, 50, 60, 81] and different testing techniques adopted for DNNs [29, 40, 41, 52, 61, 63, 68, 78, 80, 84]. In particular, our experiments show that the results from DEEPPAC are consistent with the DNN testing work for prioritising test inputs [20, 71], but with a stronger guarantee. This highlights again that DEEPPAC is a practical verification method for DNN robustness.

CONCLUSION AND FUTURE WORK 7

We propose DEEPPAC, a method based on model learning to analyse the PAC-model robustness of DNNs in a local region. With the scenario optimisation technique, we learn a PAC model which approximates the DNN within a uniformly bounded margin with a PAC guarantee. With the learned PAC model, we can verify PACmodel robustness properties under specified confidence and error rate. Experimental results confirm that DEEPPAC scales well on large networks, and is suitable for practical DNN verification tasks. As for future work, we plan to learn more complex PAC models rather than the simple affine models, and we are particularly interested in exploring the combination of practical DNN verification by DEEPPAC and DNN testing methods following the preliminary results.

Anon

1154

1155

1156

1157

1158

1159

Towards Practical Robustness Analysis for DNNs based on PAC-Model Learning

ICSE 2022, May 21-29, 2022, Pittsburgh, PA, USA

1219

1220

1221

1222

1223

1224

1225

1226

1227

1228

1229

1230

1231

1232

1233

1234

1235

1236

1237

1238

1239

1240

1241

1242

1243

1244

1245

1246

1247

1248

1249

1250

1252

1253

1254

1255

1256

1257

1258

1259

1260

1261

1262

1263

1264

1265

1266

1267

1268

1269

1270

1271

1272

1273

1161 REFERENCES

1167

1171

1179

1180

1197

1198

1199

1200

1201

1202

1203

1204

1205

1206

1207

1208

1218

- [1] Moustafa Alzantot, Yash Sharma, Supriyo Chakraborty, Huan Zhang, Cho-Jui
 Hsieh, and Mani B. Srivastava. 2019. GenAttack: practical black-box attacks with gradient-free optimization. In *GECCO 2019*, Anne Auger and Thomas Stützle
 (Eds.). ACM, Prague, Czech Republic, 1111–1119.
- 1165
 [2] Brendon G. Anderson and Somayeh Sojoudi. 2020. Certifying Neural Network

 1166
 Robustness to Random Input Noise from Samples. arXiv:2010.07532 [cs.LG]
 - [3] Brendon G. Anderson and Somayeh Sojoudi. 2020. Data-Driven Assessment of Deep Neural Networks with Random Input Uncertainty. arXiv:2010.01171 [cs.LG]
 [4] Pranav Ashok, Vahid Hashemi, Jan Kretínský, and Stefanie Mohr. 2020. Deep-
- [4] Pranav Ashok, Vahid Hashemi, Jan Kretinsky, and Stefanie Mohr. 2020. Deep-Abstract: Neural Network Abstraction for Accelerating Verification. In *ATVA* 2020 (Lecture Notes in Computer Science, Vol. 12302), Dang Van Hung and Oleg
 Sokolsky (Eds.). Springer, 92–107.
 - [5] Teodora Baluta, Zheng Leong Chua, Kuldeep S Meel, and Prateek Saxena. 2021. Scalable quantitative verification for deep neural networks. In *ICSE 2021*. IEEE, Madrid, Spain, 312–323.
- Teodora Baluta, Shiqi Shen, Shweta Shinde, Kuldeep S. Meel, and Prateek Saxena.
 Quantitative Verification of Neural Networks and Its Security Applications. In CCS 2019, November 11-15, 2019, Lorenzo Cavallaro, Johannes Kinder, XiaoFeng
 Wang, and Jonathan Katz (Eds.). ACM, London, UK, 1249–1264.
- [7] Akhilan Boopathy, Tsui-Wei Weng, Pin-Yu Chen, Sijia Liu, and Luca Daniel. 2019. CNN-Cert: An Efficient Framework for Certifying Robustness of Convolutional Neural Networks. In AAAI 2019, January 27 - February 1, 2019. AAAI Press, Honolulu, Hawaii, USA, 3240–3247.
 - [8] Rudy Bunel, Jingyue Lu, Ilker Turkaslan, Philip H. S. Torr, Pushmeet Kohli, and M. Pawan Kumar. 2020. Branch and Bound for Piecewise Linear Neural Network Verification. J. Mach. Learn. Res. 21 (2020), 42:1–42:39.
- [9] Giuseppe Carlo Calafiore and Marco C. Campi. 2006. The scenario approach to robust control design. *IEEE Trans. Autom. Control.* 51, 5 (2006), 742–753.
- [10] Marco C. Campi, Simone Garatti, and Maria Prandini. 2009. The scenario approach for systems and control design. *Annu. Rev. Control.* 33, 2 (2009), 149–157.
- [11] Luca Cardelli, Marta Kwiatkowska, Luca Laurenti, Nicola Paoletti, Andrea Patane, and Matthew Wicker. 2019. Statistical Guarantees for the Robustness of Bayesian Neural Networks. In *IJCAI 2019, August 10-16, 2019, Sarit Kraus (Ed.).* ijcai.org, Macao, China, 5693–5700.
- [12] Luca Cardelli, Marta Kwiatkowska, Luca Laurenti, and Andrea Patane. 2019. Robustness Guarantees for Bayesian Inference with Gaussian Processes. In AAAI 2019, January 27 - February 1, 2019. AAAI Press, Honolulu, Hawaii, USA, 7759– 7768.
- [13] Nicholas Carlini and David Wagner. 2017. Towards evaluating the robustness of neural networks. In *S&P 2017*. IEEE, IEEE Computer Society, San Jose, CA, USA, 39–57.
- [14] Steven Diamond and Stephen Boyd. 2016. CVXPY: A Python-embedded modeling language for convex optimization. *Journal of Machine Learning Research* 17, 83 (2016), 1–5.
- [15] Souradeep Dutta, Susmit Jha, Sriram Sankaranarayanan, and Ashish Tiwari. 2018.
 Output Range Analysis for Deep Feedforward Neural Networks. In NFM 2018 (Lecture Notes in Computer Science, Vol. 10811), Aaron Dutle, César A. Muñoz, and Anthony Narkawicz (Eds.). Springer, Newport News, VA, USA, 121–138.
 - [16] Rüdiger Ehlers. 2017. Formal Verification of Piece-Wise Linear Feed-Forward Neural Networks. In ATVA 2017. Springer, Pune, India, 269–286.
 - [17] Yizhak Yisrael Elboher, Justin Gottschlich, and Guy Katz. 2020. An Abstraction-Based Framework for Neural Network Verification. In CAV 2020 (Lecture Notes in Computer Science, Vol. 12224), Shuvendu K. Lahiri and Chao Wang (Eds.). Springer, Los Angeles, CA, USA, 43–65.
 - [18] Logan Engstrom, Andrew Ilyas, Hadi Salman, Shibani Santurkar, and Dimitris Tsipras. 2019. Robustness (Python Library). https://github.com/MadryLab/ robustness
 - [19] Chengdong Feng, Zhenbang Chen, Weijiang Hong, Hengbiao Yu, Wei Dong, and Ji Wang. 2018. Boosting the Robustness Verification of DNN by Identifying the Achilles's Heel. CoRR abs/1811.07108 (2018). arXiv:1811.07108
 - [20] Yang Feng, Qingkai Shi, Xinyu Gao, Jun Wan, Chunrong Fang, and Zhenyu Chen. 2020. DeepGini: prioritizing massive tests to enhance the robustness of deep neural networks. In 29th ACM SIGSOFT International Symposium on Software Testing and Analysis. ACM, Virtual Event, USA, 177–188.
- [21] T. Gehr, M. Mirman, D. Drachsler-Cohen, P. Tsankov, S. Chaudhuri, and M. Vechev. 2018. Al²: Safety and Robustness Certification of Neural Networks with Abstract Interpretation. In 2018 IEEE Symposium on Security and Privacy (S&P 2018). IEEE Computer Society, San Francisco, California, USA, 948–963.
- [22] Sumathi Gokulanathan, Alexander Feldsher, Adi Malca, Clark W. Barrett, and Guy Katz. 2020. Simplifying Neural Networks Using Formal Verification. In NFM 2020, USA, May 11-15, 2020, Proceedings (Lecture Notes in Computer Science, Vol. 12229), Ritchnie Lee, Susmit Jha, and Anastasia Mavridou (Eds.). Springer, Moffett Field, CA, 85–93.
- [23] Ian J. Goodfellow, Jonathon Shlens, and Christian Szegedy. 2015. Explaining and Harnessing Adversarial Examples. In *ICLR 2015*, Yoshua Bengio and Yann LeCun (Eds.). San Diego, CA, USA.

- [24] Divya Gopinath, Guy Katz, Corina S. Pasareanu, and Clark W. Barrett. 2018. DeepSafe: A Data-Driven Approach for Assessing Robustness of Neural Networks. In ATVA 2018, October 7-10, 2018, Proceedings (Lecture Notes in Computer Science, Vol. 11138), Shuvendu K. Lahiri and Chao Wang (Eds.). Springer, Los Angeles, CA, USA, 3–19.
- [25] LLC Gurobi Optimization. 2021. Gurobi Optimizer Reference Manual. http: //www.gurobi.com
- [26] Kaiming He, Xiangyu Zhang, Shaoqing Ren, and Jian Sun. 2016. Deep Residual Learning for Image Recognition. In CVPR 2016. IEEE Computer Society, Las Vegas, NV, USA, 770–778.
- [27] Jeremy Howard. 2019. The Imagenette dataset. https://github.com/fastai/ imagenette
- [28] Xiaowei Huang, Marta Kwiatkowska, Sen Wang, and Min Wu. 2017. Safety Verification of Deep Neural Networks. In CAV 2017. Springer, Heidelberg, Germany, 3–29.
- [29] Nargiz Humbatova, Gunel Jahangirova, and Paolo Tonella. 2021. DeepCrime: mutation testing of deep learning systems based on real faults. In 30th ACM SIGSOFT International Symposium on Software Testing and Analysis. ACM, Virtual Event, Denmark, 67–78.
- [30] Kyle D. Julian, Shivam Sharma, Jean-Baptiste Jeannin, and Mykel J. Kochenderfer. 2019. Verifying Aircraft Collision Avoidance Neural Networks Through Linear Approximations of Safe Regions. *CoRR* abs/1903.00762 (2019). arXiv:1903.00762 http://arxiv.org/abs/1903.00762
- [31] Guy Katz, Clark W. Barrett, David L. Dill, Kyle Julian, and Mykel J. Kochenderfer. 2017. Reluplex: An Efficient SMT Solver for Verifying Deep Neural Networks. In CAV 2017. Springer, Heidelberg, Germany, 97–117.
- [32] Guy Katz, Derek A. Huang, Duligur Ibeling, Kyle Julian, Christopher Lazarus, Rachel Lim, Parth Shah, Shantanu Thakoor, Haoze Wu, Aleksandar Zeljic, David L. Dill, Mykel J. Kochenderfer, and Clark W. Barrett. 2019. The Marabou Framework for Verification and Analysis of Deep Neural Networks. In CAV 2019 (Lecture Notes in Computer Science, Vol. 11561), Isil Dillig and Serdar Tasiran (Eds.). Springer, New York City, NY, USA, 443–452.
- [33] Jinhan Kim, Robert Feldt, and Shin Yoo. 2019. Guiding deep learning system testing using surprise adequacy. In *ICSE 2019*. IEEE, IEEE / ACM, Montreal, QC, Canada, 1039–1049.
- [34] Alex Krizhevsky et al. 2009. Learning multiple layers of features from tiny images. (2009).
- [35] Yann Lécun, Leon Bottou, Yoshua Bengio, and Patrick Haffner. 1998. Gradientbased learning applied to document recognition. *Proc. IEEE* 86, 11 (1998), 2278– 2324.
- [36] Jianlin Li, Jiangchao Liu, Pengfei Yang, Liqian Chen, Xiaowei Huang, and Lijun Zhang. 2019. Analyzing Deep Neural Networks with Symbolic Propagation: Towards Higher Precision and Faster Verification. In SAS 2019 (Lecture Notes in Computer Science, Vol. 11822), Bor-Yuh Evan Chang (Ed.). Springer, Porto, Portugal, 296–319.
- [37] Renjue Li, Jianlin Li, Cheng-Chao Huang, Pengfei Yang, Xiaowei Huang, Lijun Zhang, Bai Xue, and Holger Hermanns. 2020. PRODeep: a platform for robustness verification of deep neural networks. In *ESEC/FSE '20, November 8-13, 2020*, Prem Devanbu, Myra B. Cohen, and Thomas Zimmermann (Eds.). ACM, Virtual Event, USA, 1630–1634.
- [38] Wang Lin, Zhengfeng Yang, Xin Chen, Qingye Zhao, Xiangkun Li, Zhiming Liu, and Jifeng He. 2019. Robustness Verification of Classification Deep Neural Networks via Linear Programming. In CVPR 2019, June 16-20, 2019. Computer Vision Foundation / IEEE, Long Beach, CA, USA, 11418–11427.
- [39] Lei Ma, Felix Juefei-Xu, Fuyuan Zhang, Jiyuan Sun, Minhui Xue, Bo Li, Chunyang Chen, Ting Su, Li Li, Yang Liu, et al. 2018. DeepGauge: Multi-granularity testing criteria for deep learning systems. In ASE 2018. ACM, Montpellier, France, 120– 131.
- [40] Lei Ma, Fuyuan Zhang, Jiyuan Sun, Minhui Xue, Bo Li, Felix Juefei-Xu, Chao Xie, Li Li, Yang Liu, Jianjun Zhao, et al. 2018. DeepMutation: Mutation testing of deep learning systems. In *ISSRE 2018.* IEEE, IEEE Computer Society, Memphis, TN, USA, 100–111.
- [41] Shiqing Ma, Yingqi Liu, Wen-Chuan Lee, Xiangyu Zhang, and Ananth Grama. 2018. MODE: automated neural network model debugging via state differential analysis and input selection. In *ESEC/FSE 2018*. ACM, Lake Buena Vista, FL, USA, 175–186.
- [42] Aleksander Madry, Aleksandar Makelov, Ludwig Schmidt, Dimitris Tsipras, and Adrian Vladu. 2018. Towards Deep Learning Models Resistant to Adversarial Attacks. In *ICLR 2018*. OpenReview.net, Vancouver, BC, Canada.
- [43] Ravi Mangal, Aditya V. Nori, and Alessandro Orso. 2019. Robustness of neural networks: a probabilistic and practical approach. In *ICSE (NIER) 2019, May 29-31,* 2019, Anita Sarma and Leonardo Murta (Eds.). IEEE / ACM, Montreal, QC, Canada, 93–96.
- [44] Ravi Mangal, Aditya V. Nori, and Alessandro Orso. 2019. Robustness of neural networks: a probabilistic and practical approach. In *ICSE (NIER) 2019, Montreal, QC, Canada, May 29-31, 2019, Anita Sarma and Leonardo Murta (Eds.). IEEE /* ACM, Montreal, QC, Canada, 93–96.

1289

1290

1291

1313

1314

1315

1320

1321

1322

1323

1324

1325

1334

- [45] Christoph Müller, Gagandeep Singh, Markus Püschel, and Martin T. Vechev. 2020.
 Neural Network Robustness Verification on GPUs. *CoRR* abs/2007.10868 (2020). arXiv:2007.10868 https://arxiv.org/abs/2007.10868
- [46] Nina Narodytska, Shiva Prasad Kasiviswanathan, Leonid Ryzhyk, Mooly Sagiv, and Toby Walsh. 2018. Verifying Properties of Binarized Deep Neural Networks. In AAAI 2018, Sheila A. McIIraith and Kilian Q. Weinberger (Eds.). AAAI Press, New Orleans, Louisiana, USA, 6615–6624.
- [47] Nicolas Papernot, Patrick D. McDaniel, Somesh Jha, Matt Fredrikson, Z. Berkay Celik, and Ananthram Swami. 2016. The Limitations of Deep Learning in Adversarial Settings. In *EuroS&P 2016, March 21-24, 2016.* IEEE, Saarbrücken, Germany, 372–387.
- [48] Brandon Paulsen, Jingbo Wang, and Chao Wang. 2020. ReluDiff: differential verification of deep neural networks. In *ICSE '20, 27 June 19 July, 2020*, Gregg Rothermel and Doo-Hwan Bae (Eds.). ACM, Seoul, South Korea, 714–726.
 [49] Brandon Paulsen, Jingbo Wang, Jionge Jio
 - [49] Brandon Paulsen, Jingbo Wang, Jiawei Wang, and Chao Wang. 2020. NEUROD-IFF: Scalable Differential Verification of Neural Networks using Fine-Grained Approximation. In ASE 2020, September 21-25, 2020. IEEE, Melbourne, Australia, 784-796.
 - [50] Kexin Pei, Yinzhi Cao, Junfeng Yang, and Suman Jana. 2017. DeepXplore: Automated whitebox testing of deep learning systems. In 26th Symposium on Operating Systems Principles. ACM, Shanghai, China, 1–18.
- [51] Marco Túlio Ribeiro, Sameer Singh, and Carlos Guestrin. 2016. "Why Should I Trust You?": Explaining the Predictions of Any Classifier. In *SIGKDD 2016, August 13-17, 2016*, Balaji Krishnapuram, Mohak Shah, Alexander J. Smola, Charu C. Aggarwal, Dou Shen, and Rajeev Rastogi (Eds.). ACM, San Francisco, CA, USA, 1135–1144.
- [52] Vincenzo Riccio and Paolo Tonella. 2020. Model-based exploration of the frontier of behaviours for deep learning system testing. In *ESEC/FSE 2020*. ACM, Virtual Event, USA, 876–888.
- [53] Wenjie Ruan, Xiaowei Huang, and Marta Kwiatkowska. 2018. Reachability
 Analysis of Deep Neural Networks with Provable Guarantees. In *IJCAI 2018*.
 ijcai.org, Stockholm, Sweden, 2651–2659.
- Wenjie Ruan, Min Wu, Youcheng Sun, Xiaowei Huang, Daniel Kroening, and Marta Kwiatkowska. 2019. Global Robustness Evaluation of Deep Neural Networks with Provable Guarantees for the Hamming Distance. In *IJCAI 2019*, Sarit Kraus (Ed.). ijcai.org, Macao, China, 5944–5952.
- [55] Olga Russakovsky, Jia Deng, Hao Su, Jonathan Krause, Sanjeev Satheesh, Sean Ma,
 Zhiheng Huang, Andrej Karpathy, Aditya Khosla, Michael Bernstein, Alexander C.
 Berg, and Li Fei-Fei. 2015. ImageNet Large Scale Visual Recognition Challenge.
 IfCV 115, 3 (2015), 211–252.
- [306 [56] Andrew W. Senior, Richard Evans, John Jumper, James Kirkpatrick, Laurent Sifre, Tim Green, Chongli Qin, Augustin Zidek, Alexander W. R. Nelson, Alex Bridgland, Hugo Penedones, Stig Petersen, Karen Simonyan, Steve Crossan, Pushmeet Kohli, David T. Jones, David Silver, Koray Kavukcuoglu, and Demis Hassabis. 2020. Improved protein structure prediction using potentials from deep learning. Nat. 577, 7792 (2020), 706–710.
- [57] Gagandeep Singh, Timon Gehr, Matthew Mirman, Markus Püschel, and Martin T. Vechev. 2018. Fast and Effective Robustness Certification. In *NeurIPS 2018*.
 Montréal, Canada, 10825–10836.
 - [58] Gagandeep Singh, Timon Gehr, Markus Püschel, and Martin T. Vechev. 2019. An abstract domain for certifying neural networks. PACMPL 3, POPL (2019), 41:1–41:30.
 - [59] ETH Zurich SRI Lab, Department of Computer Science. 2020. ETH Robustness Analyzer for Neural Networks (ERAN). https://github.com/eth-sri/eran
- [60] Youcheng Sun, Xiaowei Huang, Daniel Kroening, James Sharp, Matthew Hill, and Rob Ashmore. 2019. Structural test coverage criteria for deep neural networks. In *ICSE 2019*, Joanne M. Atlee, Tevfik Bultan, and Jon Whittle (Eds.). IEEE / ACM, Montreal, QC, Canada, 320–321.
 [319] [61] Zeury Sun, Jie M. Zhang, Mark Harman, Mike Panadakis, and Lu Zhang. 2020.
 - [61] Zeyu Sun, Jie M Zhang, Mark Harman, Mike Papadakis, and Lu Zhang. 2020. Automatic testing and improvement of machine translation. In *ICSE 2020*. ACM, Seoul, South Korea, 974–985.
 - [62] Christian Szegedy, Wojciech Zaremba, Ilya Sutskever, Joan Bruna, Dumitru Erhan, Ian Goodfellow, and Rob Fergus. 2014. Intriguing properties of neural networks. In ICLR 2014. Banff, AB, Canada.
 - [63] Yuchi Tian, Kexin Pei, Suman Jana, and Baishakhi Ray. 2018. DeepTest: Automated testing of deep-neural-network-driven autonomous cars. In ICSE 2018. ACM, Gothenburg, Sweden, 303–314.
- [64] Hoang-Dung Tran, Stanley Bak, Weiming Xiang, and Taylor T. Johnson. 2020. Verification of Deep Convolutional Neural Networks Using ImageStars. In *CAV* 2020 (Lecture Notes in Computer Science, Vol. 12224), Shuvendu K. Lahiri and Chao
 Wang (Eds.). Springer, Los Angeles, CA, USA, 18–42.
- [65] Hoang-Dung Tran, Diego Manzanas Lopez, Patrick Musau, Xiaodong Yang, Luan Viet Nguyen, Weiming Xiang, and Taylor T. Johnson. 2019. Star-Based Reachability Analysis of Deep Neural Networks. In *FM 2019 (Lecture Notes in Computer Science, Vol. 11800)*, Maurice H. ter Beek, Annabelle McIver, and José N. Oliveira (Eds.). Springer, Porto, Portugal, 670–686.
- [66] Hoang-Dung Tran, Xiaodong Yang, Diego Manzanas Lopez, Patrick Musau, Luan Viet Nguyen, Weiming Xiang, Stanley Bak, and Taylor T. Johnson. 2020.

NNV: The Neural Network Verification Tool for Deep Neural Networks and Learning-Enabled Cyber-Physical Systems. In *CAV 2020, July 21-24, 2020, Proceedings, Part I (Lecture Notes in Computer Science, Vol. 12224)*, Shuvendu K. Lahiri and Chao Wang (Eds.). Springer, Los Angeles, CA, USA, 3–17.

- [67] Chris Urmson and William Whittaker. 2008. Self-Driving Cars and the Urban Challenge. IEEE Intell. Syst. 23, 2 (2008), 66–68.
- [68] Jingyi Wang, Jialuo Chen, Youcheng Sun, Xingjun Ma, Dongxia Wang, Jun Sun, and Peng Cheng. 2021. RobOT: Robustness-oriented testing for deep learning systems. In *ICSE 2021*. IEEE, IEEE, Madrid, Spain, 300–311.
- [69] Jingyi Wang, Guoliang Dong, Jun Sun, Xinyu Wang, and Peixin Zhang. 2019. Adversarial sample detection for deep neural network through model mutation testing. In *ICSE 2019*. IEEE, IEEE / ACM, Montreal, QC, Canada, 1245–1256.
- [70] Jingyi Wang, Jun Sun, Peixin Zhang, and Xinyu Wang. 2018. Detecting Adversarial Samples for Deep Neural Networks through Mutation Testing. CoRR abs/1805.05010 (2018). arXiv:1805.05010 http://arxiv.org/abs/1805.05010
- [71] Zan Wang, Hanmo You, Junjie Chen, Yingyi Zhang, Xuyuan Dong, and Wenbin Zhang. 2021. Prioritizing Test Inputs for Deep Neural Networks via Mutation Analysis. In *ICSE 2021*. IEEE, IEEE, Madrid, Spain, 397–409.
- [72] Stefan Webb, Tom Rainforth, Yee Whye Teh, and M. Pawan Kumar. 2019. A Statistical Approach to Assessing Neural Network Robustness. In *ICLR 2019*. OpenReview.net, New Orleans, LA, USA.
- [73] Lily Weng, Pin-Yu Chen, Lam M. Nguyen, Mark S. Squillante, Akhilan Boopathy, Ivan V. Oseledets, and Luca Daniel. 2019. PROVEN: Verifying Robustness of Neural Networks with a Probabilistic Approach. In ICML 2019, 9-15 June 2019 (Proceedings of Machine Learning Research, Vol. 97), Kamalika Chaudhuri and Ruslan Salakhutdinov (Eds.). PMLR, Long Beach, California, USA, 6727–6736.
- [74] Tsui-Wei Weng, Huan Zhang, Hongge Čhen, Zhao Song, Cho-Jui Hsieh, Luca Daniel, Duane S. Boning, and Inderjit S. Dhillon. 2018. Towards Fast Computation of Certified Robustness for ReLU Networks. In *ICML 2018 (Proceedings of Machine Learning Research, Vol. 80)*, Jennifer G. Dy and Andreas Krause (Eds.). PMLR, Stockholm, Sweden, 5273–5282.
- [75] Matthew Wicker, Xiaowei Huang, and Marta Kwiatkowska. 2018. Feature-Guided Black-Box Safety Testing of Deep Neural Networks. In *TACAS 2018 (Lecture Notes in Computer Science, Vol. 10805)*, Dirk Beyer and Marieke Huisman (Eds.). Springer, Thessaloniki, Greece, 408–426.
- [76] Matthew Wicker, Luca Laurenti, Andrea Patane, and Marta Kwiatkowska. 2020. Probabilistic Safety for Bayesian Neural Networks. In UAI 2020, August 3-6, 2020 (Proceedings of Machine Learning Research, Vol. 124), Ryan P. Adams and Vibhav Gogate (Eds.). AUAI Press, virtual online, 1198–1207.
- [77] Min Wu, Matthew Wicker, Wenjie Ruan, Xiaowei Huang, and Marta Kwiatkowska. 2020. A game-based approximate verification of deep neural networks with provable guarantees. *Theor. Comput. Sci.* 807 (2020), 298–329.
- [78] Xiaofei Xie, Lei Ma, Felix Juefei-Xu, Minhui Xue, Hongxu Chen, Yang Liu, Jianjun Zhao, Bo Li, Jianxiong Yin, and Simon See. 2019. DeepHunter: a coverage-guided fuzz testing framework for deep neural networks. In 28th ACM SIGSOFT International Symposium on Software Testing and Analysis. ACM, Beijing, China, 146–157.
- [79] Bai Xue, Miaomiao Zhang, Arvind Easwaran, and Qin Li. 2020. PAC Model Checking of Black-Box Continuous-Time Dynamical Systems. *IEEE Trans. Comput. Aided Des. Integr. Circuits Syst.* 39, 11 (2020), 3944–3955.
- [80] Ming Yan, Junjie Chen, Xiangyu Zhang, Lin Tan, Gan Wang, and Zan Wang. 2021. Exposing numerical bugs in deep learning via gradient back-propagation. In *ESEC/FSE 2021*. ACM, Athens, Greece, 627–638.
- [81] Shenao Yan, Guanhong Tao, Xuwei Liu, Juan Zhai, Shiqing Ma, Lei Xu, and Xiangyu Zhang. 2020. Correlations between deep neural network model coverage criteria and model quality. In *ESEC/FSE 2020*. ACM, Virtual Event, USA, 775–787.
- [82] Pengfei Yang, Renjue Li, Jianlin Li, Cheng-Chao Huang, Jingyi Wang, Jun Sun, Bai Xue, and Lijun Zhang. 2021. Improving Neural Network Verification through Spurious Region Guided Refinement. In TACAS 2021 (Lecture Notes in Computer Science, Vol. 12651), Jan Friso Groote and Kim Guldstrand Larsen (Eds.). Springer, Luxembourg City, Luxembourg, 389–408.
- [83] Hanwei Zhang, Yannis Avrithis, Teddy Furon, and Laurent Amsaleg. 2020. Walking on the edge: Fast, low-distortion adversarial examples. *IEEE Transactions on Information Forensics and Security* 16 (2020), 701–713.
- [84] Mengshi Zhang, Yuqun Zhang, Lingming Zhang, Cong Liu, and Sarfraz Khurshid. 2018. DeepRoad: GAN-based metamorphic testing and input validation framework for autonomous driving systems. In ASE 2018. IEEE, ACM, Montpellier, France, 132–142.

Anon.

1335

1336

1337

1338

1339

1340

1341

1342

1343

1344

1345

1346

1347

1348

1349

1350

1351

1352

1353

1354

1355

1356

1357

1358

1359

1360

1361

1362

1363

1364

1365

1366

1367

1368

1369

1370

1371

1372

1373

1374

1375

1376

1377

1378

1379

1380

1381

1382

1383

1384

1385

1386

1387

1388

1389

1390

1391